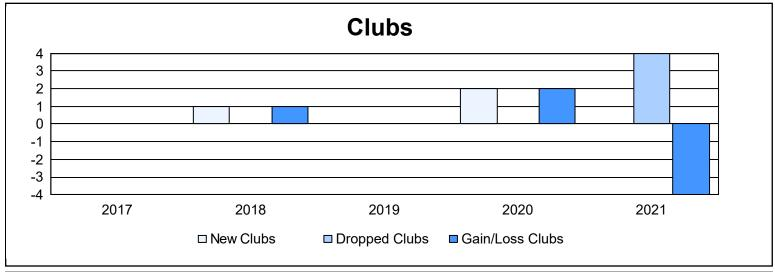
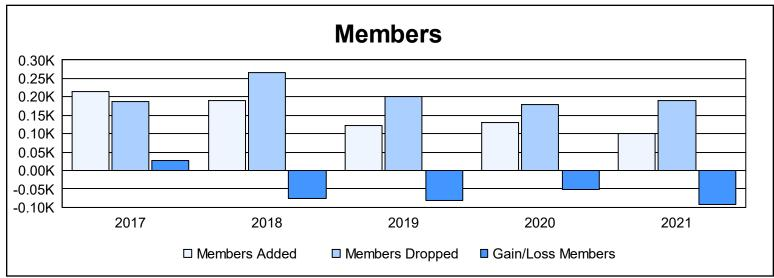
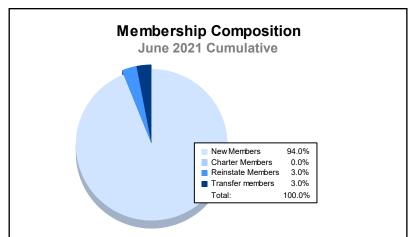
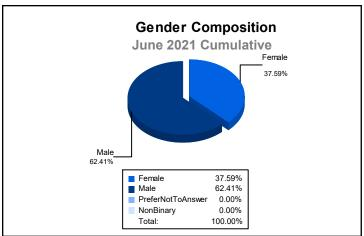
District LC 6 As of June 2021 Cumulative

Year	New Clubs	Dropped Clubs	Gain/ Loss Clubs	New Members	Charter Members	Reinstate Members	Transfer Members	Total Member Added	Total Members Dropped	Gain/ Loss Members
2016-2017	0	0	0	208	0	6	0	214	187	27
2017-2018	1	0	1	149	25	9	7	190	266	-76
2018-2019	0	0	0	111	0	7	3	121	202	-81
2019-2020	2	0	2	61	44	6	18	129	180	-51
2020-2021	0	4	-4	94	0	3	3	100	191	-91
Average	1	1	0	125	14	6	6	151	205	-54









MBR0065 Page 2 of 2 2/5/2022 4:56:37AM